### THE SCHOOL DISTRICT OF OSCEOLA COUNTY, FLORIDA

817 Bill Beck Boulevard • Kissimmee• Florida 34744-4492 Phone: 407-870-4600 • Fax: 407-870-4010 • www.osceolaschools.net

#### SCHOOL BOARD MEMBERS

District 1 –	Teresa "Terry" Castillo – Vice Chair
	407-577-5022
District 2 –	Julius Melendez
	321-442-2862
District 3 –	Jon Arguello
	407-433-9082
District 4 –	Clarence Thacker - Chair
	407-870-4009
District 5 –	Robert Bass
	407-870-4009



Agenda

### Business Advisory Board Meeting @ The Bill Collins Conference Room 817 Bill Beck Boulevard Kissimmee, FL 34744

### Wednesday, September 22, 2021 7:30 A.M.

- 1. Approve Minutes of August 25, 2021
- 2. Review Impact Fee & Sales Tax Report
- 3. Budget Update
- 4. Facilities Update
- 5. Next regular meeting: October 27, 2021

Student Achievement – Our Number One Priority Districtwide Accreditation by the Southern Association of Colleges and Schools An Equal Opportunity Agency Superintendent of Schools Dr. Debra P. Pace

### Members Present: Mel Welch, Turner Wallis, Clyde Wells, Shawn Hindle, Olga Sanchez Fuentes, Greg Filak, Brian Horton

Others/Guests: Debra Pace, Sarah Graber, Marc Clinch, Mark Lockard, Randy Shuttera, Maribel Vallellanes, Rhonda Blake, Luz Skerrett

Location: Bill Collins Conference Room

Mr. Welch called the meeting to order.

#### • Minutes

The minutes from the June 23, 2021, meeting were approved with all ayes.

### • Superintendent Update

Dr. Pace welcomed the Board and thanked them for their participation and valuable input. She mentioned that enrollment numbers are above projection and she is happy to see growth in the District's VPK and kindergarten programs. She stated the district's biggest challenge is a staffing shortage, especially with bus drivers and ESE teachers.

There was a brief discussion on the District's current incentive plans to recruit and retain bus drivers. Mr. Filak suggested reaching out to Disney to inquire about any potential collaboration with their drivers.

Superintendent Pace provided a brief update on the penny sales tax initiative with the County and indicated that they were in the process of polling to then determine next steps.

#### • Impact Fee and Sales Tax Reports

Maribel Vallellanes reviewed the Impact Fee & Sales Tax Reports for the year ending June 30, 2021.

Impact Fee Revenues	Impact Fee Expenditures	Impact Fee Credits		
FYTD Collections approx. <b>\$83M</b>	FYTD Expenditures Approx. <b>\$25M</b>	Balance approx. <b>\$14.4M</b>		
Infrastructure Sales Surtax Revenue	Infrastructure Sales Surtax Expenditures (1/4 cent)			
FYTD Collections approx. <b>\$15.2M</b>	FYTD approx. spent \$ 13.6M			
School Capital Outlay Surtax Revenue FYTD Collections approx. \$30.3M	School Capital Outlay Surtax Expend FYTD Expenditures approx.: \$36M	<u>ditures (1/2 cent)</u>		

There was a discussion regarding Impact Fee Revenue projections. Sarah Graber asked the BAB committee for a recommendation to adjust the current year Impact Fee Revenue forecast. There was a motion to amend the Impact Fee Revenue forecast from **\$67M** to **\$70M**.

#### **Budget Update**

Ms. Graber stated the final 2021-22 budget hearing will be held on September 7, 2021. Ms. Graber mentioned the District allocated additional funds from the ¼ penny sales tax to increase the purchase of school bus replacements. Additional capital funds were also added for land acquisition for future school sites and operational dollars to add a cafeteria monitor at each elementary and K-8 school.

### • Facilities Update & Planning Department

Ms. Rhonda Blake presented a Planning Services Update. Rhonda stated the Five Year Ed Plant Survey and Five Year Work Plan will be discussed at the next facilities workshop scheduled for September 21, 2021. No date has been set yet for the intergovernmental meeting on long-range planning.

Mr. Clinch recognized the Business Advisory Board for their commitment and contribution to Osceola County Schools. Mr. Clinch and Mr. Lockard provided an update on numerous construction projects. Several aerial pictures were presented on the progress at Canoe Creek K-8, the oTECH Welding Program, and the Harmony High School Vet Program.

There was a brief discussion on Gateway High School's Comprehensive Renovation timeline.

### **BAB Meeting Dates**

The Business Advisory Board has agreed to meet the 4th Wednesday of every month. The next meeting will be held on Wednesday, September 22, 2021, @ 7:30 a.m. in the Bill Collins Conference Room.

#### SDOC Business Advisory Board Impact Fee Revenue For the period ending 7/31/2021

	Fiscal Year								
	2018 - 20	19	2019 - 20	2019 - 2020		2020 - 2021		2021 - 2022	
MONTH	Revenue	Units*	Revenue	Units*	Revenue	Units*	Revenue	Units*	
July	\$ 2,385,492	267	\$ 10,863,004	1,123	\$ 6,324,659	675	\$ 7,894,507	1,084	
August	4,726,773	488	5,697,497	628	6,155,126	586			
September	7,804,166		7,885,645	797	5,030,351	541			
October	7,679,304	713	6,923,523	731	7,071,236	887			
November	9,018,833	952	5,858,840	584	4,633,389	492			
December	6,132,620	610	5,076,853	560	5,074,262	563			
January	4,893,678	483	4,668,053	547	3,681,511	398			
February	6,609,701	685	4,722,382	458	5,068,058	548			
March	6,213,597	610	7,787,661	837	9,076,345	858			
April	6,268,996	635	7,099,622	633	9,651,165	1,152			
May	6,613,496	706	3,627,116	378	11,320,247	1,065			
June**	6,062,604	621	4,177,704	481	10,042,573	958			
TOTAL	\$ 74,409,260	6,770	\$ 74,387,899	7,757	\$ 83,128,923	8,723	\$ 7,894,507	1,084	

\*Number of Units as computed based on reports received by the City of Kissimmee, City of St. Cloud, and Osceola County

\*\*Accrual

Number of Units Detail				
		Osceola		City of St
Type of dwelling	Total Units	County	<b>City of Kissimmee</b>	Cloud
Single Family	382	240	3	139
Single Family-S/T rental	0	0	0	0
Single Family-Credits	0	0	0	0
Townhomes	67	36	31	0
Townhomes-S/T rental	0	0	0	0
Condominiums	69	69	0	0
Multifamily*	564	374	190	0
Mobile Homes	2	2	0	0
Total	1,084	721	224	139

\*300 imp fee credits

Budget	
Forecasted Revenue	\$ 70,000,000
Fund Balance	

Fund Balance	
Actual Fund Balance	\$ 187,240,992
Budgeted Fund Balance	\$ 137,625,416

### SDOC Business Advisory Board Impact Fee Expenditures For the period ending 7/31/2021

		Fiscal Year					
PROJECT NAME	2018 - 2019	2019 - 2020	2020 - 2021	2021 - 2022			
Buses	1,850,948	822,176	113,116				
Canoe Creek K-8		1,167,050	14,598,151	63,269			
Celebration Island Village	709,005	40,856	23,725				
Discovery Intermediate Space Reconfiguration							
Harmony Middle School - "Middle School AA"	26,882,586	2,607,661	52,692				
Kindred K-8	2,125						
Land-Nova Road a/k/a Newman property			8,150,000				
NeoCity Academy	13,936,386	2,578,168					
Poinciana High School Wing Addition		6,023,094	1,656,129				
Tohopekaliga High School	8,587,940	113,141	9,350				
Westside K-8 Renovation							
TOTAL	\$ 51,968,990	\$ 13,352,146	\$ 24,603,163	\$ 63,269			

	Fiscal Year				
MONTH	2018 - 2019	2019 - 2020	2019 - 2020 2020 - 2021 2021 - 2		
July	\$ 3,247,344	\$ 3,306,679	\$ 2,707,399	\$ 4,233,071	
August	2,362,698	2,454,871	1,882,705		
September	2,107,519	2,186,347	1,675,718		
October	2,906,958	2,945,535	2,964,929		
November	2,183,394	2,346,396	1,911,260		
December	2,252,301	2,355,790	1,940,911		
January	3,545,302	3,683,419	3,485,166		
February	2,281,362	2,446,420	1,999,027		
March	2,321,866	2,474,997	2,045,878		
April	3,750,979	2,812,989	4,174,227		
May	2,496,898	1,116,246	2,805,030		
June*	2,420,032	1,461,649	2,731,593		
TOTAL	\$ 31,876,654	\$ 29,591,338	\$ 30,323,843	\$ 4,233,071	

Budget	
Final Budget: Forecasted Revenue	\$ 30,000,000

Fund Balance					
Actual Fund Balance	\$	79,090,100			
Budgeted Fund Balance	\$	67,105,965			

\*Accrual

### SDOC Business Advisory Board Infrastructure Sales Surtax Revenue (1/4 Cent) For the period ending 7/31/2021

	Fiscal Year				
MONTH	2018 - 2019	2019 - 2020	2020 - 2021	2021 - 2022	
July	\$ 1,626,416	\$ 1,653,542	\$ 1,353,919	\$ 2,120,111	
August	1,187,951	1,229,646	940,105		
September	1,051,985	1,094,544	838,579		
October	1,460,827	1,473,660	1,482,953		
November	1,094,073	1,173,745	954,858		
December	1,128,780	1,179,052	971,622		
January	1,774,559	1,842,450	1,742,835		
February	1,141,399	1,224,039	1,000,240		
March	1,164,505	1,237,741	1,023,877		
April	1,876,971	1,406,608	2,085,479		
May	1,251,681	558,604	1,405,131		
June*	1,213,361	731,997	1,365,888		
TOTAL	\$ 15,972,508	\$ 14,805,628	\$ 15,165,486	\$ 2,120,111	

Budget	
Final Budget: Forecasted Revenue	\$ 15,000,000

Fund Balance	
Actual Fund Balance	\$ 29,502,207
Budgeted Fund Balance	\$ 2,528,873

\*Accrual

<b>T</b>			al Year	2024 2022
Type of Expenditure	2018-2019	2019-2020	2020-2021	2021-2022
Debt Service	\$ 7,037,194	\$ 7,035,848	\$ 7,777,023	-
Comprehensive Renovations:				
Denn John Middle School	22,605,913	11,114,867	2,745,381	-
Gateway High School	71,765	388	756,836	_
Michigan Avenue Elementary School	19,720,411	1,639,336	1,152,483	
Reedy Creek Elementary School	19,720,411	1,039,330	1,132,483	
St. Cloud Middle School	2,417,580	23,942,794	8,923,615	-
Subtotal Comprehensive Renovations	\$ 44,815,669	\$ 36,697,385	\$ 13,594,548	
· · · · · · · · · · · · · · · · · · ·	¢ 1.)020,000	+ 00,001,000	<i>\(\phi\)</i>	
Other maintenance & renovation projects:				
Carpet Replacements/Flooring:				
Adult Learning Center	\$ -	\$ -	\$ 36,153	-
Boggy Creek Elementary School	-	11,125.00		
Celebration High School				
Celebration K-8 School			127,599.00	167,70
Chestnut Elementary School			188,853.00	110,48
Cypress Elementary School			36,132	
Deerwood Elementary School		455,336		
Discovery Intermediate School	93,668	54,027		
East Lake Elementary School		42,221		
Gateway High School				
Harmony Community School			220,152	32,56
Kissimmee Middle School			71,809	
KOA Elementary		139,245	121,443	
Mill Creek Elementary			155,704	1,10
Narcoossee Elementary School			237,993	
Narcoossee Middle School				
Neptune Elementary School			16,107	
Neptune Middle School				
Parkway Middle School	149,780	139,035		
Pleasant Hill Elementary School				
Poinciana Academy of Fine Arts	33,125			
Poincina High School			104,574	
Reedy Creek Elementary School				
Ross E. Jeffries Campus	53,648			
St Cloud Elementary		142	291,195	
Sunrise Elementary School		265,345	43,314	
Westside K-8		1,493	13,511	
Zenith	20,758	1,100	31,075	
Chiller Replacements/BAS:	20,700		51,075	
Boggy Creek Elementary School			138,423	
Celebration K-8 School			130,423	
Celebration High School		1,068,923	232,029	
Central Elementary School		1,008,923	547,169	
Cypress Elementary School		214,067		
		-	391	
Discovery Intermediate School		223,357	200 540	
Flora Ridge Elementary School		235,421	290,548	
Horizon Middle School		205,514		
Kissimmee Elementary School	188,032	251,506		
Kissimmee Middle School	66,254			
Liberty High School	84,497	187,192		

			al Year	
Type of Expenditure	2018-2019	2019-2020	2020-2021	2021-2022
Narcoossee Middle School			264,718	
Partin Settlement Elementary School			492,135	
Poinciana Academy of Fine Arts	302,758	254,165		
Poinciana High School	4,695	2,644,442	206,953	
St. Cloud High School			355,666	
encing/Gates:				
Adult Learning Center			6,285	
Boggy Creek Elementary School	2,221			
Celebration High School	833			
Celebration K-8 School	27,030			
Central Elementary School	8,952	557		
Cypress Elementary School		5,354		
Deerwood Elementary School		25,314		
Discovery Intermediate School			12,271	
East Lake Elementary School		41,773		
Flora Ridge Elementary School		29,083		13,3
Gateway High School	12,815			
Harmony Community School	33,086			
Harmony High School	12,083	23,152		
Hickory Tree Elementary School	24,664	20,202		
Highlands Elementary	57,099	16,449	7,735	
Horizon Middle School	16,820	10,445	1,135	
Kissimmee Elementary School	10,020		24,628	
Kissimmee Middle School				
	52	42.140	6,911	
Lakeview Elementary School	53	42,148	12,883	
Liberty High School	16,194		16,333	
Michigan Avenue Elementary School			2,185	
Mill Creek Elementary		23,026	8,350	5
Narcoossee Middle School	2,160			
Neptune Elementary School			10,504	4,1
Neptune Middle School				
Parkway Middle School			4,785	
PATHS		45,404		
Pleasant Hill Elementary School		2,251		
Poinciana Elementary School		27,326	16,746	
Poinciana High School	15,558			
Reedy Creek Elementary School	25,703	4,003	1,947	
Ross E. Jeffries Campus	42,173	375		
St. Cloud High School	107			
St. Cloud Middle School			1,101	
Sunrise Elementary School				
Tohopekaliga High School		16,544		
Westside K-8	36,355	913	4,806	
Zenith	4,787			
re Alarms:	.,			
Poinciana Academy of Fine Arts				
VAC Repairs/Replacements:				
Admin			68	5,3
Celebration High School	56,322		00	5,5
Celebration High School	162,939	4,924		
	102,939			
Cypress Elementary School		7,894		

Turne of Furneraliture	2010 2010		l Year	2021 2022
Type of Expenditure	2018-2019	2019-2020	2020-2021	2021-2022
Discovery Intermediate School				
Harmony High School	3,162	4,478		
Horizon Middle School		152,730	1,891,622	
Kissimmee Elementary School	20,586			
Kissimmee Middle School	66,487	152,541	1,906,674	
Liberty High School	117,555	35,347	3,006	
Narcoossee Middle School	100,827			
Neptune Middle School	3,002		11,798	17,216
oTECH	60,133		35,865	
Ross E. Jeffries Campus	1,371	23,822		
Ventura Elementary School	,-	- / -	38,971	
Painting and/or other projects (lighting, fans, windows)			00,072	
ALCO	7 616	10.015		
	7,616	10,915		
Celebration High School	18,685	184,120		
Celebration K-8 School	21,296	47,509	38,093	8,46
Central Elementary School			24,483	
Chestnut Elementary School				
Cypress Elementary School		41,882	89,846	19,41
Deerwood Elementary School	52,714	47,301	12,471	2,81
Discovery Intermediate School	114,620			
East Lake Elementary School		40,144	9	
Gateway High School	757			
Harmony Community School				
Harmony High School	17,710			
Hickory Tree Elementary School	21,668			
Horizon Middle School	18,138	41,517	15,693	4
Kissimme Elementary School		72,387		
Kissimmee Middle School	217,910		64,550	
KOA Elementary		35,446	31,806	
Lakeview Elementary School	10.005			
Liberty High School Mill Creek Elementary	18,685	42 109	F2 007	
Narcoossee Elementary School		43,198	53,907	59,00
Narcoossee Middle School	21,828	64,586		55,00
Neptune Elementary School	21,020	01,500		
Neptune Middle School				
New Beginnings				
Osceola High School	18,685		9,000	
Osceola County School for the Arts	89,688			
oTECH		19,898		
Parkway Middle School		44,462		
Partin Settlement Elementary School Pleasant Hill Elementary School			7,951	
Poinciana Academy of Fine Arts			7,951	
Poinciana High School	13,333	247,884	1,487,487	
Reedy Creek Elementary School	32,012	217,001	2,107,107	
Ross E. Jeffries Campus	,			
St. Cloud Elementary School		67,113		
St. Cloud High School			162,424	
Sunrise Elementary School		225	61,352	
Ventura Elementary School		60,702		
Westside K-8	86,808			
Parking Lot/ Bus Loop/ Concrete /Drainage/ Field-Track			6 470	
ALCO Boggy Creek Elementary School			6,470	
Celebration High School			7,899	
Central Elementary School		8,429	6,707	
Chestnut Elementary		0,120	0,707	

		Fisc	al Year	
Type of Expenditure	2018-2019	2019-2020	2020-2021	2021-2022
Countywide		7,929		
Deerwood Elementary School		19,712		
Discovery Intermediate School				
Harmony Community School		4,790		
Hickory Tree Elementary School		4,325		
Horizon Middle School		5,540		
Lakeview Elementary School		7,180	105,680	
Liberty High School		14,871	387,554	
Narcoossee Elementary School		7,035	8,575	
Narcoossee Middle School		433	10,919	
Neptune Elementary School			7,357	
Osceola High School		15,615		
otech		1,850	10,579	
Parkway Middle School		_,	7,914	
Poinciana Elementary	19,655		,,,,,,,,,,,,,,,,,,,,,,,,,,,,,,,,,,,,,,,	
Reedy Creek Elementary School			7,055	
St Cloud Elementary			,,055	
Thacker Avenue Elementary	6,648			
Transportation	0,040			
Westside K-8		9,603		
		9,005		
Renovations/Playgrounds/Other			47.425	
Central Elementary School			47,425	
Deerwood Elementary School			59,000	
Gateway High School		0.000	7 200	
Horizon Middle School		8,023	7,380	
Lakeview Elementary School			70 75 4	267
Poinciana High School			72,754	
Reedy Creek Elementary School			25,600	
St Cloud Elementary			23,373	
Roofing/Gutters/Covered walkways:				
Boggy Creek Elementary School			4,709	
Celebration K-8 School				
Chestnut Elementary	107,400			
Countywide			21,575	
Cypress Elementary School			4,918	
Deerwood Elementary School				
Discovery Intermediate School		9,082	93,272	
Gateway High School				
Hickory Tree Elementary School				
Kissimmee Elementary School	500	3,300		
Narcoossee Middle School		11,420	108,896	
Neptune Middle School	191,628	131,449		
Partin Settlement Elementary School	117,000			
Poinciana Elementary School	13,075	243,010		
Sunrise Elementary School	109,800			
St Cloud Elementary		59,597		
Safety & Security Equipment & software	701,003	519,017	1,140,922	99
Security Modifications and improvements	28,153	89,099	1,135,416	2,510
Technology Infrastructure and equipment	1,522,770	1,263,694	911,184	170
Subtotal Other	\$ 5,518,077	\$ 10,619,263	\$ 14,517,814	445,215
TOTAL	\$ 57,370,940	\$ 54,352,496	\$ 35,889,385	445,215

#### SDOC Business Advisory Board Infrastructure Sales Surtax Expenditures (1/4 Cent) For the period ending 7/31/2021

		Fisca	l Yea	ır	
Type of Expenditure	2018-2019	2019-2020		2020-2021	2021-2022
Debt Service	\$ 6,551,233	\$ 6,561,298	\$	6,568,081	\$ -
Other:					
Athletic Facilities	\$ 889	\$ 4,060	\$	-	\$ -
Buildings					
Buses	219,747				
Chiller Replacements					
Remodeling	859,574	2,463			
Renovations-Canoe Creek		5,464,569		6,922,315	4,987
Student Computers	249,600	118,972			
Site improvements	12,324				
Technology	160,573	7,001			
White Fleet	551,097	879,502		83,748	-
Subtotal Other:	\$ 2,053,804	\$ 6,476,567	\$	7,006,063	\$ 4,987
TOTAL	\$ 8,605,037	\$ 13,037,865	\$	13,574,144	\$ 4,987

### **Facilities Update**

Business Advisory Board September 22, 2021



# **Facilities Update**

Agenda

Design & Construction Update

## **Facilities Update**

- Design & Construction Department Update ٠
  - Projects in Pre-Planning \$70,897,875 •
  - **Projects in Planning** •
  - Projects in Design •
  - **Projects in Construction** •
  - **Current Program** ٠

- \$54,380,400
- \$154,064,618
  - <u>\$48,869,161</u>
  - \$328,212,054

# **Projects in Pre-Planning**

<u>Project</u>	<u>Budget</u>	Proposed Opening
OCSA Bus Loop Transportation West Transportation East Kindred K8	\$4,000,000 \$22,100,000 \$2,000,000 \$42,797,875	TBD TBD TBD 2024-2025
TOTAL	\$70,897,875	

# **Projects in Planning**

<u>Project</u>	<u>Budget</u>	Proposed Opening
Harmony HS Re-configuration Westside Relief K8 OCSA Comprehensive Renovation RCES Comprehensive Renovation DAS Emergency Radio Projects (6 each) CAES Kitchen Renovation HRHS Kitchen Renovation KMES Kitchen Renovation PSES Kitchen Renovation WK8S Kitchen Renovation	\$430,400 \$42,000,000 TBD \$2,000,000 \$450,000 \$1,900,000 \$1,900,000 \$1,900,000 \$1,900,000 \$1,900,000	2022-2023 2024-2025 2024-2025 2025-2026 TBD 2022 2022 2022 2022 2022 2022

TOTAL

\$54,380,400

## **Projects In Design**

Proj	ect

Celebration Isle ES GWHS Comprehensive NPMS Rear Bus Loop Secure Lobby Projects (5 Projects) SNS Roof Replacement Admin 2000 Roof Replacement Admin 2000 Record Storage Fire Suppression CLHS Track Resurfacing PNHS Network Cabling Replacement PNHS Tennis Court Repairs Sunbridge K8

## TOTAL

### <u>Budget</u>

\$27,123,870 \$78,000,000 \$645,000 \$782,207 \$524,237 \$1,261,132 \$439,870 \$450,939 \$1,000,000 \$337,363 \$43,500,000

### Construction NTP

3/10/2022 3/21/2022 TBD – On Hold Various 10/26/2021 TBD 9/27/2021 10/22/2021 10/22/2021 10/21/2022 2/01/2022 2024-2025

\$154,064,618

## **Projects in Construction**

### Project

HZMS Air Handler Replacement KMMS Air Handler Replacement HZMS Gym Floor Repair Canoe Creek K8 Year 2 PNHS Campus Wide Lighting LBHS Track Resurfacing oTECH Welding Program DAS Emergency Radio Installations (8) Secure Lobby Projects (15) Cyclical Capital Projects (5) Cafeteria Refresh Projects (22) HRHS Vet Program

### <u>Budget</u>

\$3,410,696 \$3,404,869 \$190,520 \$30,021,000 \$1,500,000 \$395,253 \$3,500,000 \$1,468,428 \$1,895,251 \$268,315 \$2,625,000 \$189,829

### Substantial Comple

9/30/2021 9/30/2021 9/17/2021 12/04/2021 8/06/2021 5/21/2021 12/22/2021 Various Various Various Various 10/29/2021

## TOTAL


\$48,869,161

## \$30,021,000
















## oTECH

## Welding Program





### **Secure Lobby Projects**




# **Osceola High School**

## Secure Lobby




## **Horizon Middle School**

## **Gym Floor Repair**



# **Poinciana High School**

**Campus Wide Lighting** 



Every Child, Every Chance, Every Day!



# **Comments and Discussion**